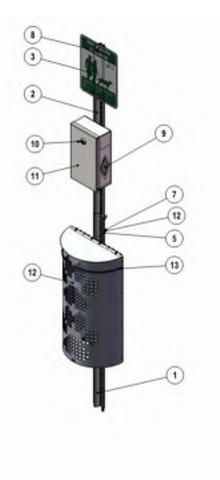


4/LO630 Typ. Chesapeake Iron 42" Fence and Gate

I		are provided to keep customer supp d liner and on outside of waste station	
TEM	PartNo	DESCRIPTION	QTY.
1	P-01-08-0105	Pet waste station post bottom	1
2	P-01-08-0104	Pet waste station post top	1
3	01-08-0070	Pet waste station sign 9"x12"	1
4	33-03-0016	5/16" Kep Nut (zinc)	9
5	33-02-0001	5/16" Zinc Plated Washer	8
6	33-06-0025	5/16" x 1-3/4" Carriage Bolt	4
7	33-05-0001	5/16" x 1" Machine Bolt (Zinc)	2
8	33-05-0005	5/16" x 1 1/2" Machine Bolt (Zinc)	2
9	01-08-0074	Pet Waste Station Biodegradable Bags	2
10	01-08-0071	Lock	1
11	P-01-08-0095	Assembled Bag Box	1
12	P-01-08-0103	Pet Waste -Half Moon Complete	1
13	01-08-0120	Rubber Band	1



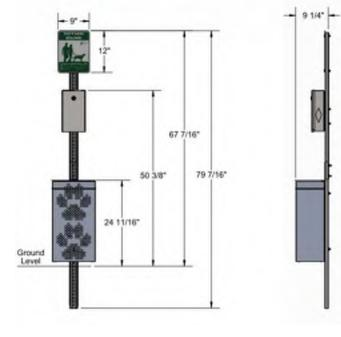
- 012

Ì

Estimated Required Concrete: 4 - 50lb Bags of Concrete Mix

5

L0620



- 12 3/4" -

BARK- 490RD PET WASTE RECEPTACLE

Receptacle Coating: Electrostatic powder coat, oven cured.

Material: 20 gauge aluminum is precision punched with 5/8° diameter holes to create the punched paw pattern on the outer box. Riveted together to a 20 gauge aluminum inner box. 20 gauge aluminum lid.

Receptacle Dimensions: 12-1/2" x 8-1/2" x 25-1/4" high.

Bag Box Coating: Electrostatic powder coat, oven cured.

Material: 20 gauge aluminum precision cut with formed edges and revited together. Attached lock.

Posts: 14 gauge formed channel.

Sign: 16 gauge aluminum 12"x9" with decal

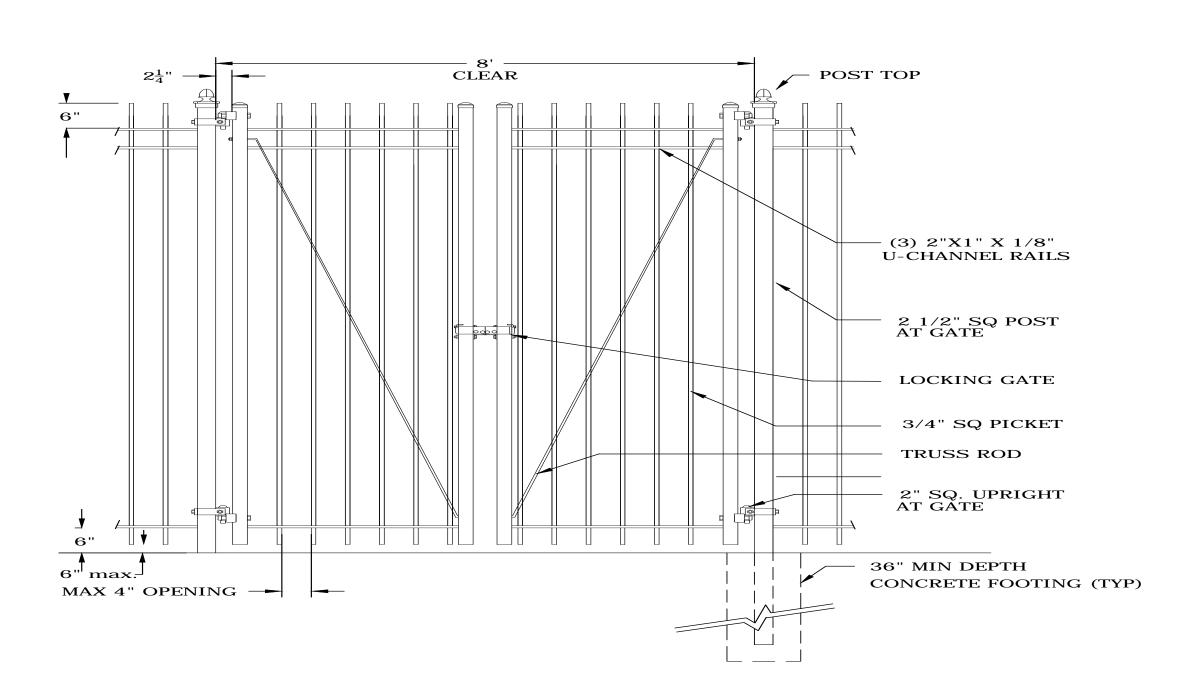
LAYOUT: CIV0620 SITE DETS, Plotted By: ruhl

Hardware: 2 boxes of 200 count bags. 400 bags total. Zinc Hardware.



DOG WASTE STATION

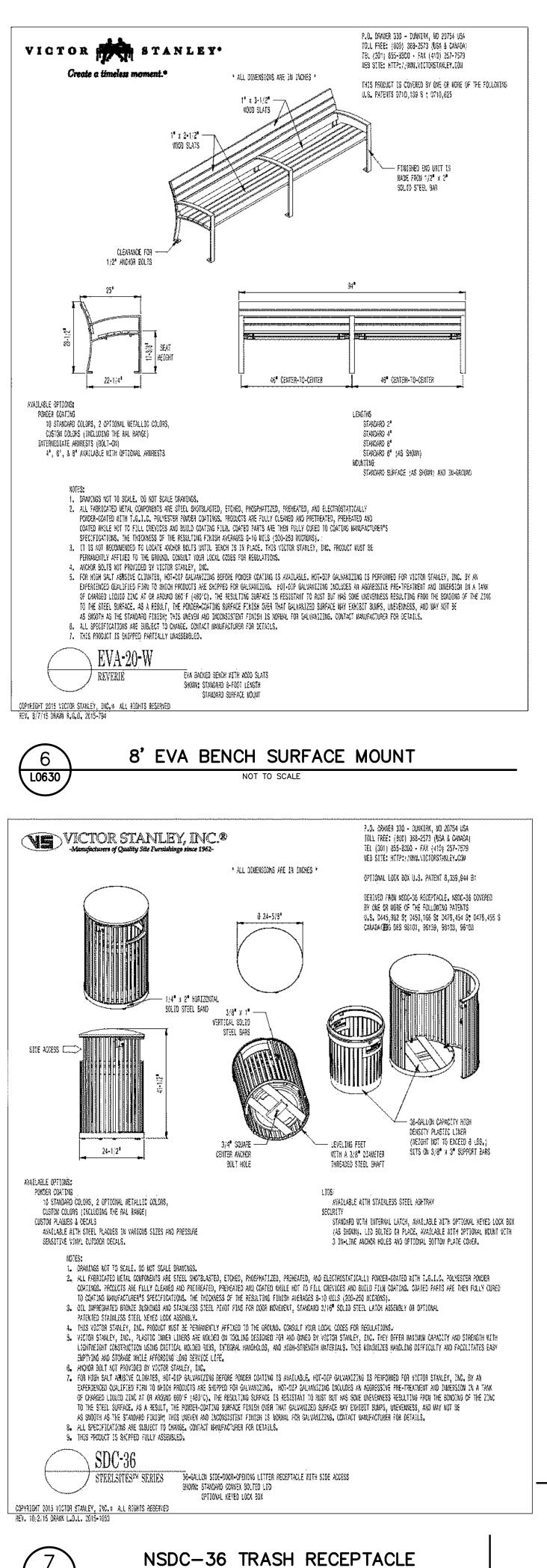
NOT TO SCALE





DOG WATERING STATION

NOT TO SCALE



NOT TO SCALE

L0630

ZONING COMMISSION District of Columbia

EXHIBIT NO.15B

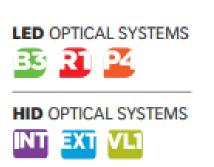
KING LUMINAIRE

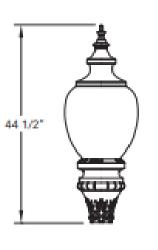
Post Top Luminaires • Acorn



K118 WASHINGTON

Of the many acorn globes that found their way onto the city streets of North America in the early 20th century, the shape of the K118 Washington was perhaps the most widely used. Because of its pleasant, well balanced shape, the K118 Washington is one of our most popular ornamental luminaires.





K118 DECORATIVE OPTIONS







LAYOUT: L0650 SITE DETS, Plotted By: ruhl

GE Decorative Ring An optional accessory that adds to the historical look of the traditional K118 Washington globe available in all KingCoat™ colors.

Contempra Ring An optional accessory that gives a clean decorative look to the traditional K118 Washington globe available in all KingCoatt colors.

Westinghouse Ring and Struts An optional accessory Contraction of the Contractio based on the original Westinghouse design. This accurate reproduction of a historical design graces the streets of numerous cities and towns.



ŝ

Finials - F#1, F#2, F#3 Many decorative finials are available to modify the look of the traditional K118 Washington globe. The F#1 finial is standard; refer to page 43 to view other finial

Solid Spun Aluminum Top A decorative option that, on its own or when combined with one of the decorative rings, adds to the traditional K118 Washington globe ambiance - available in all KingCoat™ colors.

Rotolock[™] Globe Mounting

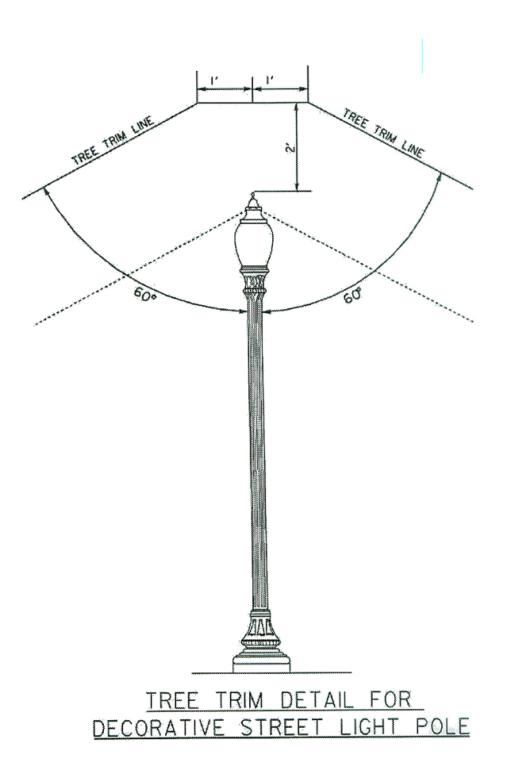
Ensures a precise bug/water seal of globe to capital as well as allowing easy twist turn access. Not available with Glass Globes.

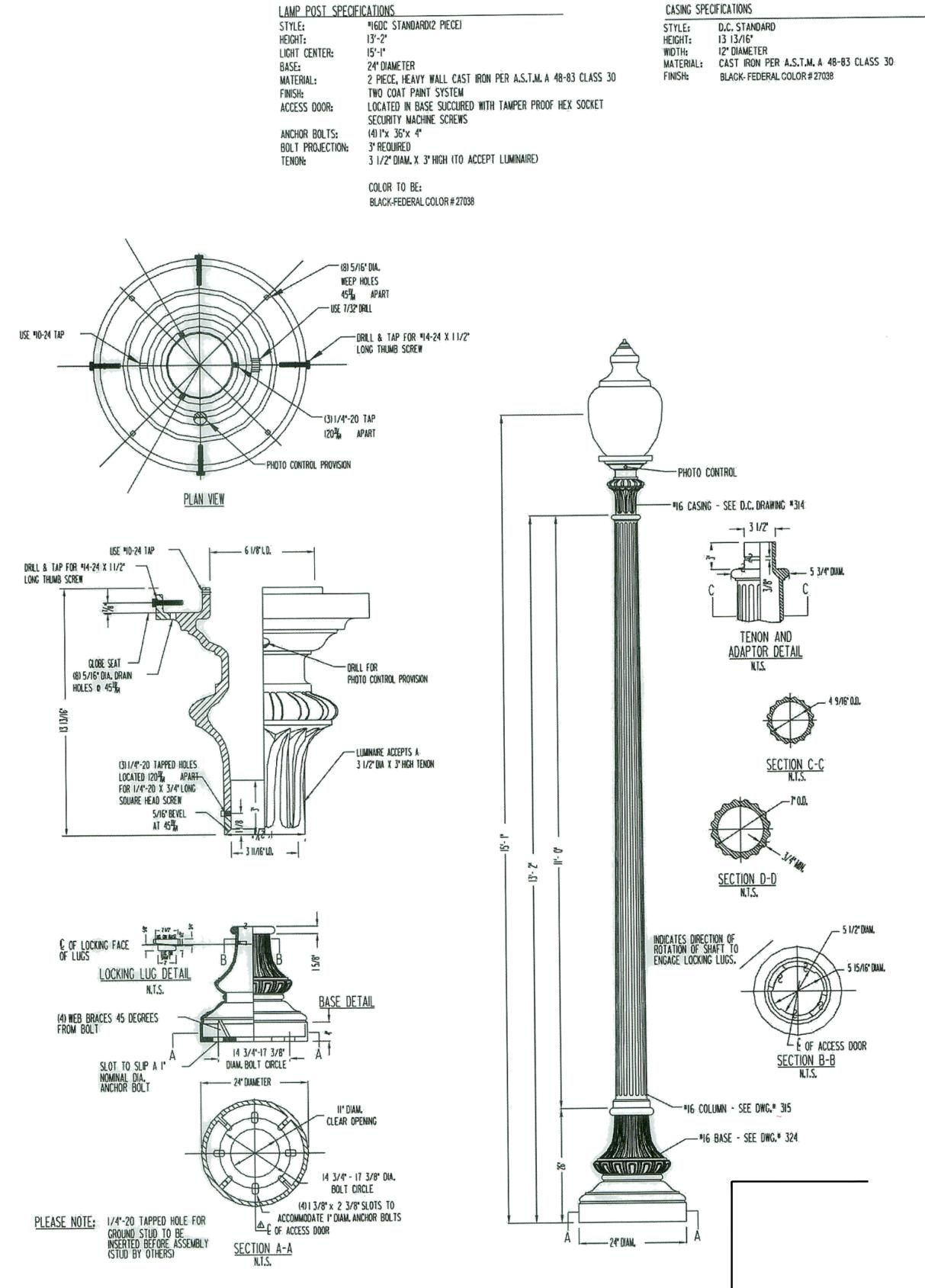
Visit scgrp.com for specification information. 6

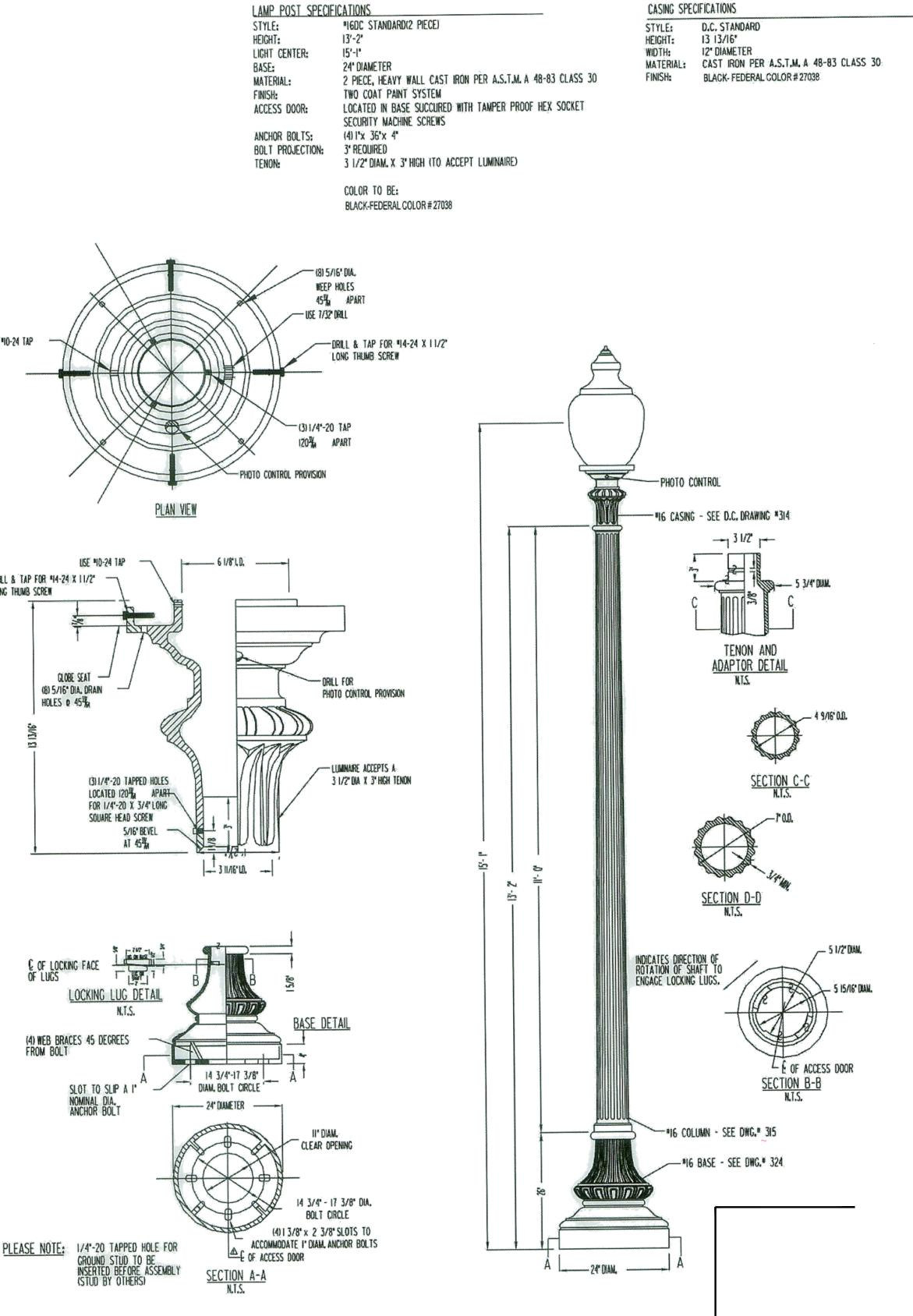


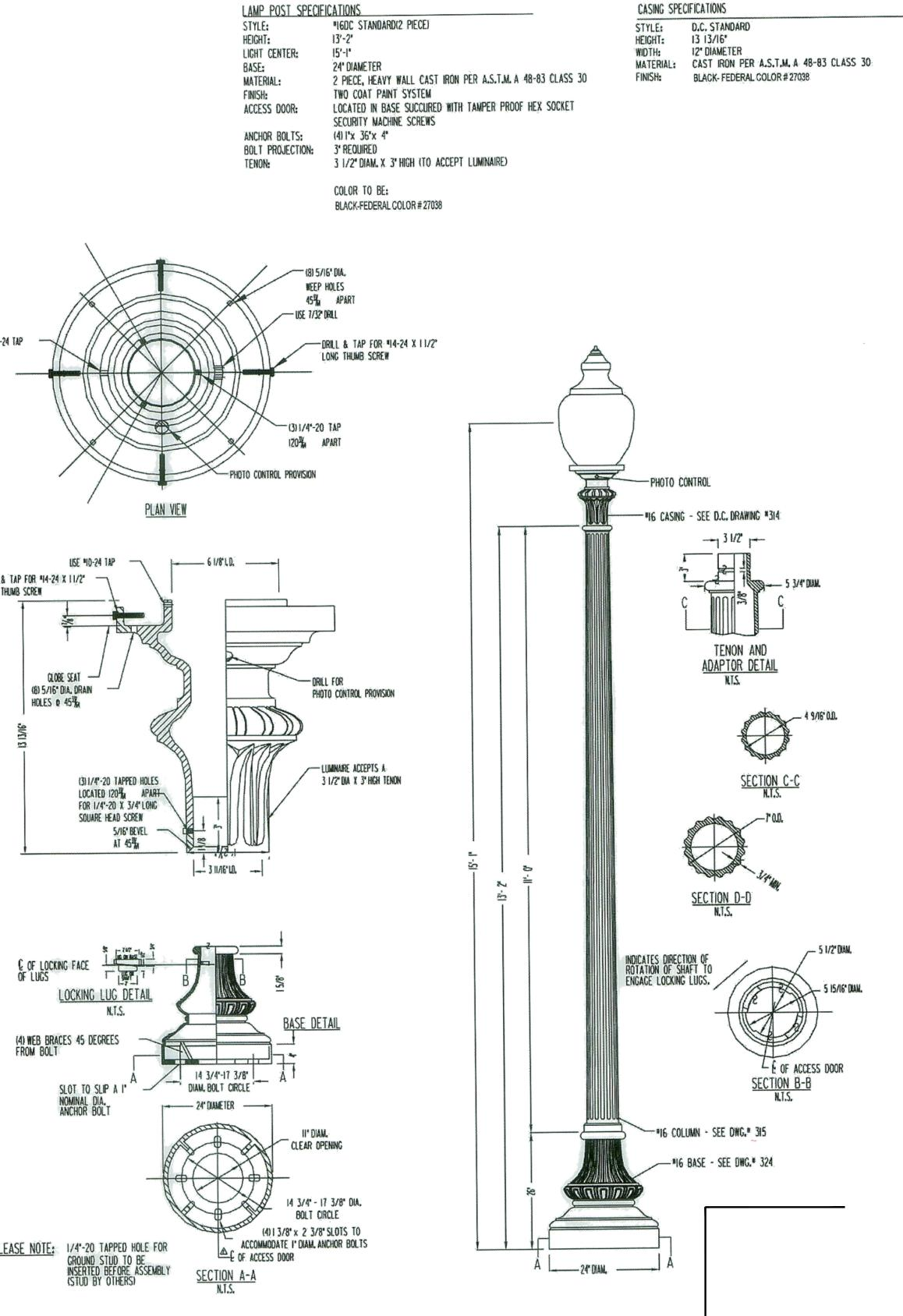
POST TOP FEATURES









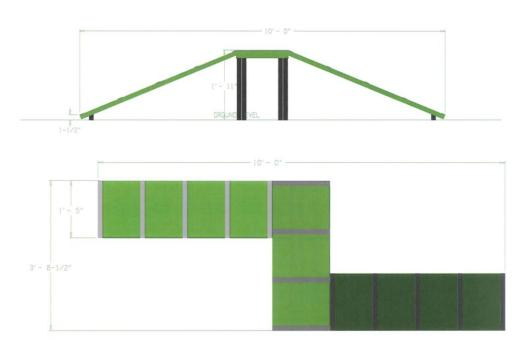




Designed specifically for smaller parks, the Dachshund Double Ramp is similar to the Whippet Walk, but with offset ramps for more fun and challenge. With a maximum height of two feet, this component is ideal for beginners to dog agility and is appropriate for dogs of all sizes and abilities. Standard colors are Green/Black or Red/Blue with custom color options are available as well. All walking surfaces are highly textured with our exclusive PawsGrip[™] polyurea coating for traction.



Top and Side Views:



CC5403 DACHSHUND DOUBLE RAMP

10 gauge, rust proof reinforced aluminum planks and aluminum posts with powder coat finish

Highly textured PawsGrip ™ coating for maximum slip resistance

Free of perforations and/or step strips

Dimensions: 120"L x 15.5"W x 25"H

DOG-ON-IT-PARKS

4818 Evergreen Way Ste 250 Everett, WA 98203 P: 877-348-3647

www.dog-on-it-parks.com

Refer to installation manual for more detailed specifications

Copyright 2016

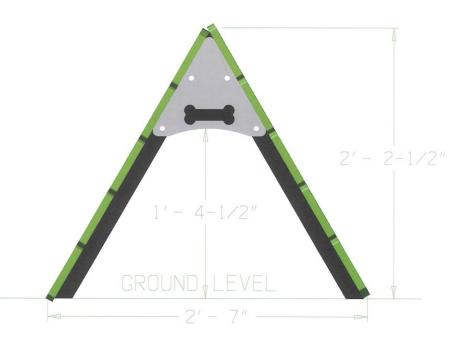
U. S. A.



A dual-function and space saving play component that offers both a tunnel and a jump. Featuring durable (and eco-friendly!) HDPE plastic planks with alternating paw and bone details, this piece is exclusive to Dog-ON-It-Parks. The routed wavy planks allow light into the interior so even a dog new to agility tunnels will feel more comfortable. Standard colors are Green or Red with custom colors available as well.



Views:



CC5502 COLLIE CRAWL

Durable, bi-color HDPE plastic with routed dog paws

Heavy wall aluminum posts and vandal resistant hardware

> Standard Colors: Green or Red

Dimensions: 19.5"L x 19"W x 26.5"H

DOG-ON-IT-PARKS

4818 Evergreen Way Ste 250 Everett, WA 98203 P: 877-348-3647

www.dog-on-it-parks.com

Refer to installation manual for more detailed specifications

Copyright 2016

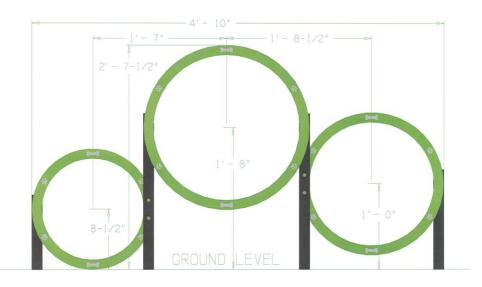




Designed specifically for smaller parks, the Husky Triple Hoop offers two jump options for smaller dogs and one for their medium sized friends. Featuring eco-friendly and durable three-layered HDPE plastic, heavy wall aluminum uprights and vandal resistant stainless-steel hardware, this is an affordable, space saving component. Standard colors are Green or Red with custom colors available as well.



Views:



CC5620 HUSKY TRIPLE HOOP

Interior Hoop Diameters: Small (14″), Medium (17″), and Large (20″)

Paw and bone details aid in depth perception

Rust-proof aluminum posts with UV stable black powdercoat

Dimensions: 58″ L x 4″ W x 50″ H

DOG-ON-IT-PARKS

4818 Evergreen Way Ste 250 Everett, WA 98203 P: 877-348-3647

Refer to installation manual for more detailed specifications

Copyright 2016

